



PERFORMANCES	MP 50 BT	MP 50 ST
Hourly efficiency	3000 m²/h	3000 m²/h
Working width with central brush	500 mm	500 mm
Working width of right side brush	250 mm	250 mm
Working width with side brush	650 mm	650 mm
WASTE COLLECTION SYSTEM		
Hopper capacity	40 lt	40 lt
Filter surface	3 m²	3 m²
Eletric filter shaker	Yes (optional)	Yes (optional)
Flap system	Yes	Yes
TECHNICAL DATA		
Motor power & Supply	o,6 Kw Battery12 V	Honda 2,2 hp benzina-Petrol
Traction	Mechanical	Mechanical
DIMENSIONS AND WEIGHT		
Dimensions:		
Length	1360 mm	1360 mm
Width	68o mm	68o mm
Height	930 mm	930 mm
Empty weight	8o Kg	90 kg

Authorized Dealer


The technical data are indicative and can be changed without notice.



MP-HT S.r.l.

Via Tamburin, 19 - 35010 - Limena (PD) - Italy T. +39 049 796 88360 info@mp-ht.it www.mp-ht.it





EASY AND VERSATILE

EASY is an extremely simple sweeper to use. Small in size, it is easy to move, perfect to work in confined spaces.

Thanks to the **metal frame**, EASY is able to absorb stresses caused by uneven areas, maintaining its efficiency over time.










EASY



SIMPLE TO USE

The controls are intuitive and accessible. The control panel is complete with a battery charge indicator.



SUCTION CLOSING

A simple command to close the suction allows you to work even on damp floors without compromising cleaning efficiency.



ELECTRIC FILTER SHAKER

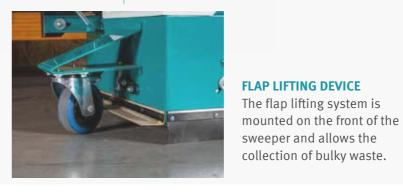
A simple command activates a motor that vibrates at high intensity, detaching even the most difficult dusts from the filter walls.



FILTERING CAPACITY

The two cartridge filters allow excellent filtration of fine dust. Filters are easily accessible and replaceable. For heavier jobs they can be replaced with polyester filters.





EASY ACCESS TO THE BATTERY

The battery is located at the top of the machine, easily accessible and removable.



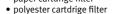
RIGHT SIDE BRUSH LIFTING

The right side brush lifting system reduces the overall dimensions in order to work in confined spaces.

WASTE CONTAINER

The waste container placed on the rear of the sweeper has a large capacity. Equipped with a handle to facilitate unloading.







brake and allows you to move easily and rotate on its own axis.



 Union Mix • Steel/PPL fine powders.

